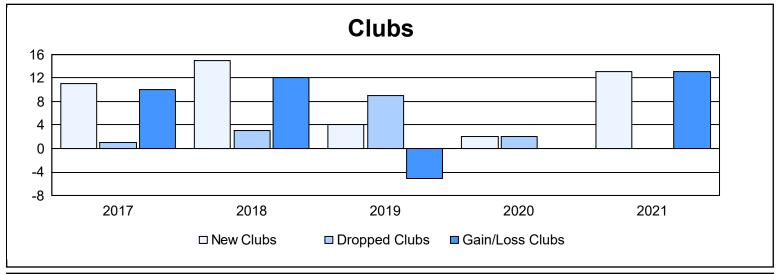
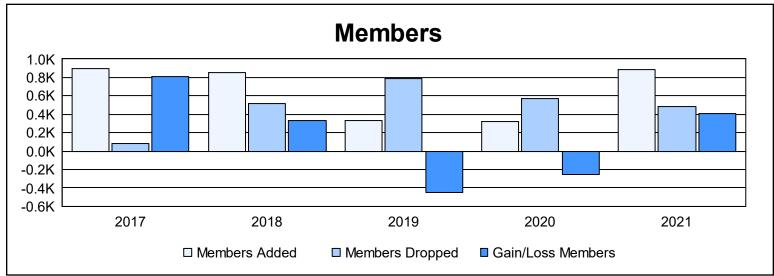
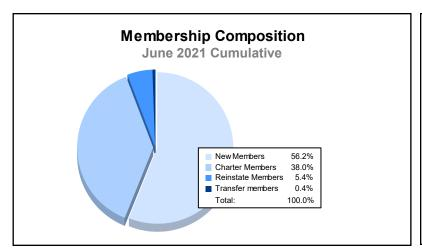
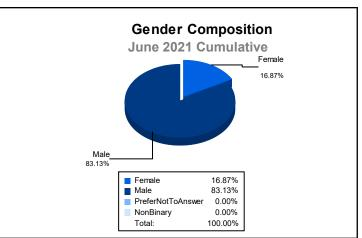
District 320 G As of June 2021 Cumulative

Year	New Clubs	Dropped Clubs	Gain/ Loss Clubs	New Members	Charter Members	Reinstate Members	Transfer Members	Total Member Added	Total Members Dropped	Gain/ Loss Members
2016-2017	11	1	10	601	272	18	0	891	86	805
2017-2018	15	3	12	490	328	22	9	849	516	333
2018-2019	4	9	-5	196	118	20	1	335	786	-451
2019-2020	2	2	0	194	64	35	27	320	572	-252
2020-2021	13	0	13	500	338	48	4	890	482	408
Average	9	3	6	396	224	29	8	657	488	169









MBR0065 Page 2 of 2 5/10/2022 2:55:56AM